Ľ Ž

SITE

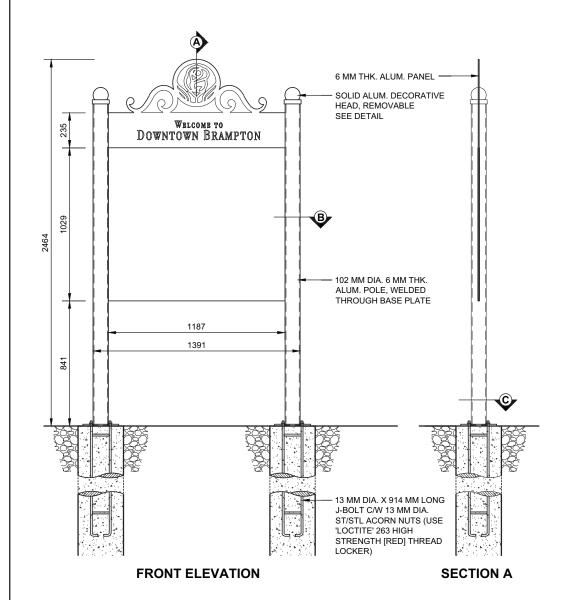
PRETIVE

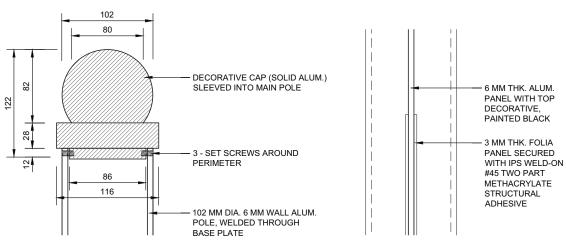
ER

NX-1

NOTES: 1. ENGINEERING CERTIFICATION REQUIRED FOR ALL FOOTINGS AND FOUNDATIONS SPECIFIC TO

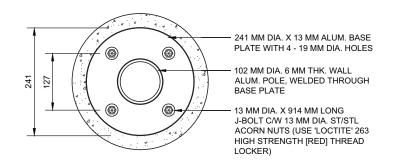
- EACH LOCATION WHERE SIGNAGE IS TO BE ERECTED. FOOTINGS AND FOUNDATIONS ILLUSTRATED ARE RECOMMENDATIONS ONLY.
- 2. FOR ALL SIGNS SITE SPECIFIC DRAWINGS ARE REQUIRED PRIOR TO INSTALLATION. DRAWINGS MUST SHOW: MESSAGING DIRECTIONS AND LAYOUT, SIGN LOCATION AND CONTEXT REFERENCE, AND FOOTING / FOUNDATION ENGINEERING CERTIFICATION.
- 3. ALL MEASUREMENTS ARE IN MILLIMETERS UNLESS STATED OTHERWISE.



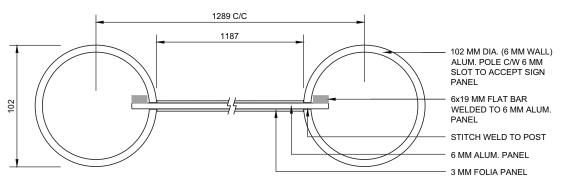


POST CAP DETAIL

FOLIA PANEL DETAIL



SECTION C



SECTION B